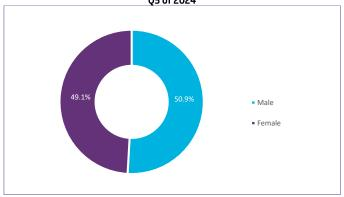
Number of Umrah performers increases by 35.3% in Q3 of 2024

The total number of Umrah performers reached 6,270,868 in Q3 of 2024, with an increase of 35.3% compared to the same quarter of the previous year. The percentage of males among them was 57.3%, while the percentage of females was 42.7% of the total Umrah performers during the quarter. Saudi Umrah performers accounted for 10.7% of the total Umrah performers in Q3 of 2024.

External Umrah performers

The total number of external Umrah performers was 3,364,627 in Q3 of 2024, with an increase of 29.8% compared to Q3 of 2023. The number of males among them was 1,713,038 with a percentage of 50.9%, while the number of females was 1,651,589 with a percentage of 49.1% of the total external Umrah performers during Q3 of 2024 (Figure 1).

Figure 1. Distribution of external Umrah performers by sex (%) Q3 of 2024



External Umrah performers by visa type

The results showed that 60.5% of external Umrah performers arrived through Umrah visas, while 29.6% arrived through other visas. Additionally, 7% arrived through electronic visit visas, and 2.9% arrived from Gulf countries citizens of the total external Umrah performers during 03 of 2024.

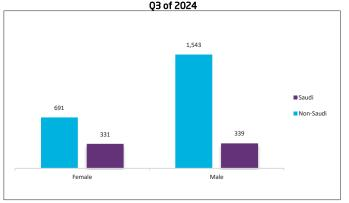
External Umrah performers by entry points

The results indicated that 77.7% of external Umrah performers arrived through airports, 22.0 % arrived through land ports, and 0.3% arrived through seaports of the total external Umrah performers during Q3 of 2024.

Internal Umrah performers

The total number of internal Umrah performers was approximately 2,906,241 in Q3 of 2024, with an increase of 42.4% compared to Q3 of 2023. The number of Saudi Umrah performers among them was 671,731 with a percentage of 23.1%, while the number of non-Saudi Umrah performers was 2,234,510 with a participation rate of 76.9% of the total Umrah performers during Q3 of 2024. The number of internal male Umrah performers recorded about 1,883,198 with a percentage of 64.8%, while the number of females recorded about 1,023,043 with a percentage of 35.2% of the total Umrah performers during Q3 of 2024 (Figure2).

Figure 2. Distribution of internal Umrah performers by sex and nationality (number in thousands)



External and internal Umrah performers by month

September recorded the highest number of external Umrah performers at 1,267,413 with an increase of 37.7% compared to the other months, whereas July was the lowest month, with 911,899 with a percentage of 27.1%. As August recorded the highest number of internal Umrah performers with 1,170,680 accounting for 40.3% of the total internal Umrah performers during Q3 of 2024.

Internal Umrah performers by administrative region

Makkah Region recorded the highest number of internal Umrah performers during Q3 of 2024, with 2,100,394, accounting for 72.3% of the total internal Umrah performers. This was followed by Riyadh Region with 299,621 accounting for 10.3%. Northern Border Region had the lowest number of Umrah performers, with 4,410, accounting for 0.2% of the total internal Umrah performers during Q3 of 2024.

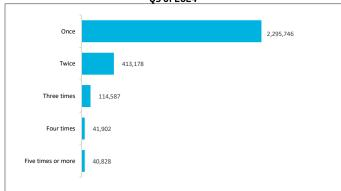
Umrah performers by age group

Umrah performers (35-44 years) represented the highest percentage of external Umrah performers in Q2 of 2024, accounting for about 17.6% of the total external Umrah performers. While Umrah performers (65+) represented the lowest percentage of external Umrah performers during the same quarter, with a percentage of 9,2% of the total of external Umrah performers, and Umrah performers (30 - 39 years) represented the highest percentage of internal Umrah performers during Q3 of 2024, accounting for 29.2%.

Internal Umrah performers by frequency

The number of internal Umrah performers who performed Umrah once was approximately 2,295,746, with males accounting for 64.0% and females for 36.0%. August had the highest percentage of internal Umrah performers who performed Umrah once, with 40.1% of the total internal Umrah performers who performed Umrah once during Q3 of 2024. (Figure 3)

Figure 3. Distribution of internal Umrah performers by Umrah times (number) 03 of 2024



| Key indicators of Umrah | | |
|---------------------------|--------|------------|
| Indicators | Unit | Q3 of 2024 |
| Internal Umrah performers | Number | 2,906,241 |
| External Umrah performers | | 3,364,627 |
| Total Umrah performers | | 6,270,868 |

Source : tables.

Reference metadata

Umrah statistics are released quarterly starting from 2024, displaying the numbers and percentages of internal and external Umrah performers based on register-based data of the Pilgrim Experience Program in addition to the approved statistical models.

For more details, please refer to the reference metadata.